Group Competition

In this activity, students form groups and then their individual scores on the Q&A are added to the group scores.

Step 1: Select a multiple choice question to divide participants into groups. You can also create the question now.

Select multiple choice question:



OR

Create question:

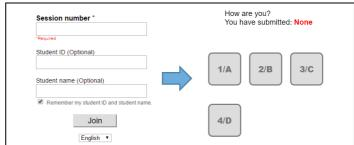


Step 2: Click 'Start" when participants are ready to answer the grouping question.

Teacher side




Student side



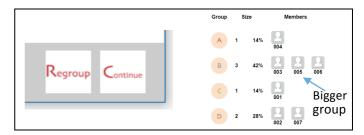
End the question when all or most of

Step 3: the participants have completed. You can also click to view the participants.



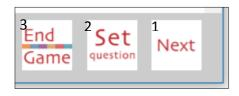
This page shows the grouping results.

Step 4: You can re-do the grouping or continue.



Step 5: This page shows the next available question of the chosen quiz. You can set is as the next question. You can also select 1: another question, 2: create a new one, or 3: end this session.

Set question



Select multiple choice question:

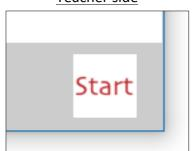


Create question:

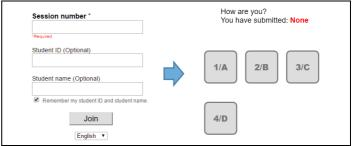


Step 6: Click 'Start" when participants are ready to answer.

Teacher side




Student side



End the question when all or most of

Step 7: the participants have completed. You can also click to view the participants



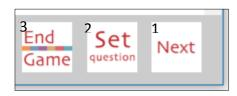
This page shows participants'

Step 8: performance. Also, you may go to the sub-section to view group statistics.



Step 9: This page shows the next available question of the chosen quiz. You can set is as the next question. You can also select 1: another question, 2: create a new one, or 3: end this session.

Set question



Select multiple choice question:



Create question:

